DCJK SUBMINIATURE SWITCH

DCJK subminiature switch

Special variant of the DC switch for special applications with sealed protection type IP67

- Models available for 120°C operating temperature
- Nominal currents up to 10 A at 12 VDC (on request)
- Optional adjustment with 2 mounting positions and various auxiliary actuators, which can also be retrofitted
- Wide variety of terminal types, 3 pedestal heights
- High contact stability with various application-specific contact materials
- 4 different switching points can be selected
- No UL/EN approval



Technical specifications

recimical specifications	
Series	DCJK
Contact configuration	S.P.D.T., S.P.S.TN.O. or S.P.S.TN.C.
Contact gap	< 3 mm
Switching voltage (max.)	12 VDC
Switching current	0.005 to 3 A DC
Operating voltage	300 cN without auxiliary actuator depending on model
Total travel	Up to approx. 2.0 mm possible
Mechanical life	Up to 2 x 10 ⁶ operations
Electrical life depending on load	Up to 2 x 10 ⁶ operations
Ambient temperature	-40 to +85°C/120°C
Model with leads	-40 to +105°C
Materials	
Housing	PET/PA
Actuator	POM (T85), PA (T120)
Auxiliary actuator	Stainless steel or plastic
Sealing gasket	VQM
Terminals	CuZn silver-plated
Leads	Cu, PVC-sheated
Contacts	AgNi AgPd (Crosspoint) AuAg (Crosspoint)
Degree of protection Switch interior	IP67

Terminal type

Type of terminal available off-the-shelf:

type of terminal available oπ-the-shelf:		
Solder terminal, straight		
Connecting leads on actuator side		
Connecting leads opposite actuator side		
Types of connector available on request:		
Welding terminal		
Self cutting clamp connector		
Solder terminal, lateral		
PCB terminal 0.8 x 0.5 mm, straight		
PCB terminal 0.6 x 0.5 mm, straight		

Auxiliary actuator

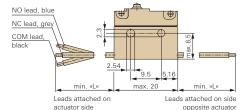
Switches in the DCJK family have two mountings for attaching auxiliary actuators. This, combined with the range of actuators available in the DC switch family and various operating points, means that a wide variety of operating forces and travel combinations are feasible. To find the perfect fit for your requirements, please contact us.

Order code

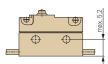
Order codes on request

Switch options

Model with leads, 8.1 mm from base to drill hole



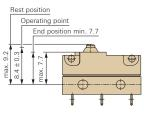
Model with leads, 5.2 mm from base to drill hole

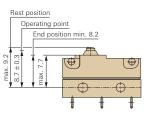


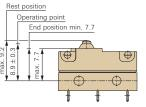
Dimensions in mm

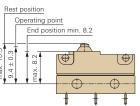
Switching point options

For customizing to individual requirements, switches in the DCJK family are available with four different switching points.

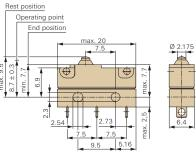








Dimensions in mm



Dimensions in mm

